Rece; Yi

fficial Use Only

1 0 JUN ,ua

Australi n Government

Departme

Submission For decision

nt1lll1fltifntgr y o er Protection <u>"".a Border *Protection*</u>

ExecCorro Reg.Number 6 1'?(0i6/fj

To Minister for Immigration and Border Protection

Subject Composition of the 2014-15 offshore Humanitarian Programme

Timing Please action by 20 June 2014, to allow outcomes to be communicated to UNHCR

and other stakeholders in Geneva during the Annual Tripartite Consultations on

Resettlement in the week commencing 23 June 2014.

Recommendations 22(1)(a)(ii)

3. agree to the approximate geographical breakdown of 46 per cent to be resettled from the Asia region, 37 per cent from the Middle East region, and 14 per cent from the Africa region, with 3 per cent of places held in a contingency reserve until the mid-year review;

agree

Department of Home Affai

eleased

Freedom of


under

s. 22(1)(a)(ii)

s. 47C(1)

S. 33(a)(iii) Minister for	Immigrati	ion and Border Pro	otection			
Signature	Signature/2014					
s. 47C(1)						
Rejected Yes/No	Timely Yes/No	Relevance Highly relevant D Significantly relevant D Not relevant	Length ☐ Too long ☐ Right length D Too brief	Quality Poor 1234 Comments:	5 Excellent	
. 47C(1)					Released by Department of Home Affairs under the Freedom of Information Act 1982	

	3	For Officia	I Use Only		
s. 4	47C(1)				
	Geographical Breakdown of 20	14-15 Humanitaria	an Programme		
	7. The geographical breakdow			ome is broadly sin	nilar to the
	geographical breakdown that w	ill be delivered in	the 2013-14 Progr	ramme and focuse	es on the key
	regions of Asia, Middle East, ar	nd Africa. In 2014-	15. it is proposed	to resettle S. 470(1)	
S.	47C(1)		, р	to resettie	
S.					
S.	47C(1) review. A comparison with the g the table below.				
S.	review. A comparison with the g				
S.	review. A comparison with the g		kdown in the 2013 Middle East		
S.	review. A comparison with the game the table below. Programme Year	geographical breal	kdown in the 2013 Middle East Region	8-14 Programme is	s outlined in
S.	review. A comparison with the gather table below. Programme Year 2013-14 (expected outcome)	geographical breal	kdown in the 2013 Middle East	3-14 Programme i	Contingency O per cent
	review. A comparison with the gethe table below. Programme Year 2013-14 (expected outcome) 2014-15 (proposed)	geographical breal Asia Region 51 per cent	kdown in the 2013 Middle East Region	8-14 Programme is	contingency O per cent
	review. A comparison with the game the table below. Programme Year 2013-14 (expected outcome)	geographical breal Asia Region 51 per cent	kdown in the 2013 Middle East Region	8-14 Programme is	Contingency O per cent
	review. A comparison with the gethe table below. Programme Year 2013-14 (expected outcome) 2014-15 (proposed)	geographical breal Asia Region 51 per cent	kdown in the 2013 Middle East Region	8-14 Programme is	Contingency O per cent
	review. A comparison with the gethe table below. Programme Year 2013-14 (expected outcome) 2014-15 (proposed)	geographical breal Asia Region 51 per cent	kdown in the 2013 Middle East Region	8-14 Programme is	Contingency O per cent
	review. A comparison with the gethe table below. Programme Year 2013-14 (expected outcome) 2014-15 (proposed)	geographical breal Asia Region 51 per cent	kdown in the 2013 Middle East Region	8-14 Programme is	Contingency O per cent and for the Affairs O per cent and fo
s. 4	review. A comparison with the gethe table below. Programme Year 2013-14 (expected outcome) 2014-15 (proposed)	geographical breal Asia Region 51 per cent	kdown in the 2013 Middle East Region	8-14 Programme is	Contingency O per cent and for the Affairs O per cent and fo
s. 4	review. A comparison with the gathe table below. Programme Year 2013-14 (expected outcome) 2014-15 (proposed)	geographical breal Asia Region 51 per cent	kdown in the 2013 Middle East Region	8-14 Programme is	Contingency O per cent
s. 4	review. A comparison with the gathe table below. Programme Year 2013-14 (expected outcome) 2014-15 (proposed)	geographical breal Asia Region 51 per cent	kdown in the 2013 Middle East Region	8-14 Programme is	by Department of Home Affairs O per cent of Home Affairs
s. 4	review. A comparison with the gathe table below. Programme Year 2013-14 (expected outcome) 2014-15 (proposed)	geographical breal Asia Region 51 per cent	kdown in the 2013 Middle East Region	8-14 Programme is	Contingency O per cent of Home Affairs O per cent of Information



Other Issues

s. 47C(1)	
s. 33(a)(iii)	
s. 47C(1)	me Affairs
S. 47C(1) Document 6	Released by Department of Home Affairs under the Freedom of Information Act 1082

30. Congolese from the Democratic Republic of the Congo (DRC) have been the largest African nationality resettled over recent years and are expected to feature highly again in the 2014-15 programme. Ongoing violence and civil disruption in the DRC continues to cause significant displacement of populations, and this caseload continues to present particularly compelling humanitarian claims. Recent violence in South Sudan is also likely to lead to an increase in referrals and applications from this caseload. Other caseloads likely to be considered for resettlement include Ethiopians, Eritreans, and Somalis.

s. 22(1)(a)(ii)			

Background



Delivery of 2013-14 Humanitarian Programme

- 33. As at 1 June 2014, a total of 9479 visas have been granted of the 11 000 places allocated for the offshore Humanitarian Programme. This includes 5926 Refugee grants (of the 6500 places allocated) and 3553 SHP grants (of the 4500 places allocated).
- 34. The progress of key commitments to date includes:
 - 969 Woman at Risk (subclass 204) visas granted (of the 1000 places allocated);
 - 731 Humanitarian visa grants for Syrian nationals (of the 1000 places allocat ed). This includes:
 - o 115 Refugee grants (of the 300 places allocated); and
 - o 616 SHP grants (of the 700 places allocated);
 - 589 visas granted for refugees in Indonesia (of the 600 places allocated);
 - 541 In-country Special Humanitarian (subclass 201) visas granted for Afghan locally engaged employees; and
 - 114 In-country Special Humanitarian (subclass 201) visas granted for s. 33(a)(iii) (of the 150 places allocated).

Information Act 1982

Freedom of

under

Released by

35. The Department expects to fully deliver the offshore component of the 2013-14 Programme by June 2014.

36. Further analysis ofthe SHP pipeline and applications made in 2013-14 is at Attachment C.

Consultation - internal/external

2(1)(a)(ii) s. 22(1)(a)(ii)

Client service implications

39. No new client services implications are anticipated.

Financial/systems/legislation implications

40. The financial implications of the size of the 2014-15 Humanitarian Programme have previously been addressed as part of the 2014-15 Budget process.

Attachments

Attachment A Proposed 2014-15 offshore Humanitarian Programme Caseload Allocations

s. 22(1)(a)(ii)

Attachment C Further analysis of the Special Humanitarian Programme (SHP) pipeline

Authorising Officer

Daniel Boyer

A/g First Assistant Secretary, Refugee, Humanitarian and International Policy Division

s. 22(1)(a)(ii)

Contact Officer Romany Nanayakkara, A/g Assistant Secretary, Humanitarian Branch,

s. 22(1)(a)(ii)

Through A/g Deputy Secretary L

e,f i;,

CC Minister for Immigration and Border Protection Protection

Secretary

Deputy Secretaries

FAS, Visa and Offshore Services

FAS, Border, Refugee, and Onshore Services

Global Manager, Refugee and Humanitarian Visas

Assistant Secretary, Onshore Protection Branch

Assistant Secretary, Irregular Migration and Protection Policy Branch

Assistant Secretary, International Engagement Branch

Assistant Secretary, Offshore Biometrics and Overseas Network Branch


Released by Department of Home Affairs under the Freedom of Information Act 1982


For Official Use Only


Attachment A


Proposed 2014-15 offshore Humanitarian Programme Caseload Allocations

REGION and Caseload	LOCATION
ASIA REGION	
Burmese	M alaysia , Thailand,India
Bhutanese	Nepal
Mixed refugee caseload	Indonesia
Afghans	Pakistan and Iran
Afghan LEE	Afghanistan
s. '33(a)(iii)	
MIDDLE EAST REGION	
Iraqis	Syria, Turkey, Jordan, Lebanon
Iranians (primarily Baha'is)	Turkey
Syrians	Lebanon, Jordan, Turkey, Egypt
s. 33(a)(iii)	
AFRICA REGION	
Democratic Republic of Congo	East and southern Africa & Great Lakes re
Ethiopians and Eritreans	Egypt, Sudan
Somalis	Kenya, Eritrea
Other African nationals	
OTHER REGIONS/GLOBAL CONT	INGENCY
TOTAL	












Released by Department of Home Affairs under the Freedom of Information Act 1982




Released by Department of Home Affairs under the Freedom of Information Act 1982









Released by Department of Home Affairs under the Freedom of Information Act 1982









s. 22(1)(a)(ii)

s. 22(1)(a)(ii)		
s. 22(1)(a)(ii)		
		er the Freedom of Information Act 1982